# CS490/590 Lecture 15: Generative Adversarial Networks

Eren Gultepe SIUE

Adapted from: Roger Grosse

#### Overview

- In generative modeling, we'd like to train a network that models a distribution, such as a distribution over images.
- One way to judge the quality of the model is to sample from it.
- This field has seen rapid progress:



2009

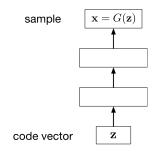
2015

Four modern approaches to generative modeling:

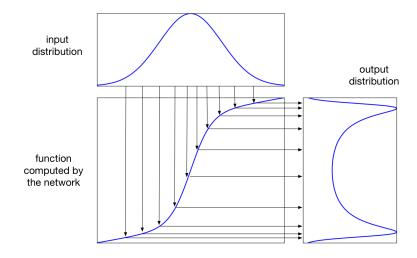
- Generative adversarial networks
- Reversible architectures
- Autoregressive models
- Variational autoencoders

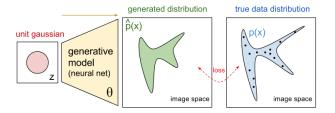
All four approaches have different pros and cons.

- Implicit generative models implicitly define a probability distribution
- Start by sampling the code vector **z** from a fixed, simple distribution (e.g. spherical Gaussian)
- The generator network computes a differentiable function *G* mapping **z** to an **x** in data space

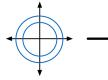


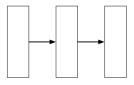
#### A 1-dimensional example:





https://blog.openai.com/generative-models/







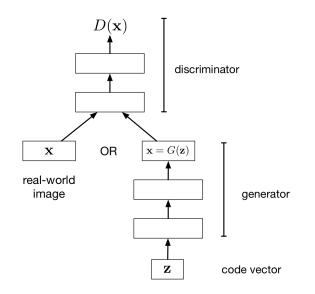
Each dimension of the code vector is sampled independently from a simple distribution, e.g. Gaussian or uniform.

This is fed to a (deterministic) generator network.

The network outputs an image.

This sort of architecture sounded preposterous to many of us, but amazingly, it works.

- The advantage of implicit generative models: if you have some criterion for evaluating the quality of samples, then you can compute its gradient with respect to the network parameters, and update the network's parameters to make the sample a little better
- The idea behind Generative Adversarial Networks (GANs): train two different networks
  - The generator network tries to produce realistic-looking samples
  - The discriminator network tries to figure out whether an image came from the training set or the generator network
- The generator network tries to fool the discriminator network



- Let *D* denote the discriminator's predicted probability of being data
- Discriminator's cost function: cross-entropy loss for task of classifying real vs. fake images

$$\mathcal{J}_D = \mathbb{E}_{\mathbf{x} \sim \mathcal{D}}[-\log D(\mathbf{x})] + \mathbb{E}_{\mathbf{z}}[-\log(1 - D(G(\mathbf{z})))]$$

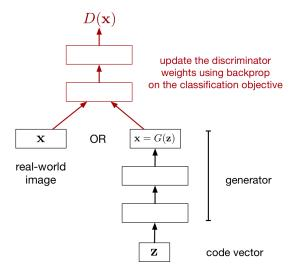
• One possible cost function for the generator: the opposite of the discriminator's

$$egin{aligned} \mathcal{J}_{\mathcal{G}} &= -\mathcal{J}_{\mathcal{D}} \ &= \mathrm{const} + \mathbb{E}_{\mathbf{z}}[\log(1 - D(\mathcal{G}(\mathbf{z})))] \end{aligned}$$

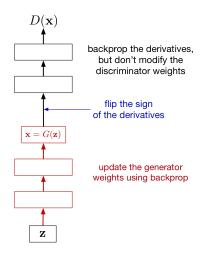
• This is called the minimax formulation, since the generator and discriminator are playing a zero-sum game against each other:

$$\max_{G} \min_{D} \mathcal{J}_{D}$$

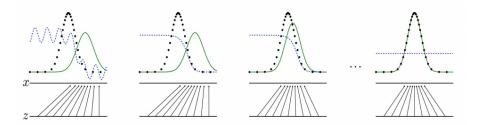
Updating the discriminator:



Updating the generator:



Alternating training of the generator and discriminator:



• We introduced the minimax cost function for the generator:

$$\mathcal{J}_{G} = \mathbb{E}_{\mathsf{z}}[\log(1 - D(G(\mathsf{z})))]$$

- One problem with this is saturation.
- Recall from our lecture on classification: when the prediction is really wrong,
  - "Logistic + squared error" gets a weak gradient signal
  - "Logistic + cross-entropy" gets a strong gradient signal
- Here, if the generated sample is really bad, the discriminator's prediction is close to 0, and the generator's cost is flat.

### A Better Cost Function

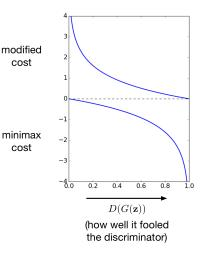
• Original minimax cost:

 $\mathcal{J}_{G} = \mathbb{E}_{z}[\log(1 - D(G(z)))]$ 

Modified generator cost:

 $\mathcal{J}_{G} = \mathbb{E}_{\mathbf{z}}[-\log D(G(\mathbf{z}))]$ 

• This fixes the saturation problem.



- Since GANs were introduced in 2014, there have been hundreds of papers introducing various architectures and training methods.
- Most modern architectures are based on the Deep Convolutional GAN (DC-GAN), where the generator and discriminator are both conv nets.
- GAN Zoo: https://github.com/hindupuravinash/the-gan-zoo
  - Good source of horrible puns (VEEGAN, Checkhov GAN, etc.)

#### Celebrities:



Karras et al., 2017. Progressive growing of GANs for improved quality, stability, and variation

#### Bedrooms:



Karras et al., 2017. Progressive growing of GANs for improved quality, stability, and variation

#### Objects:




Karras et al., 2017. Progressive growing of GANs for improved quality, stability, and variation

- GANs revolutionized generative modeling by producing crisp, high-resolution images.
- The catch: we don't know how well they're modeling the distribution.
  - Can't measure the log-likelihood they assign to held-out data.
  - Could they be memorizing training examples? (E.g., maybe they sometimes produce photos of real celebrities?)
  - We have no way to tell if they are dropping important modes from the distribution.
  - See Wu et al., "On the quantitative analysis of decoder-based generative models" for partial answers to these questions.



Style transfer problem: change the style of an image while preserving the content.

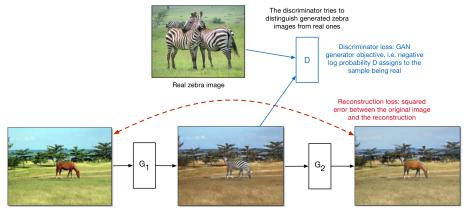


Data: Two unrelated collections of images, one for each style

# CycleGAN

- If we had paired data (same content in both styles), this would be a supervised learning problem. But this is hard to find.
- The CycleGAN architecture learns to do it from unpaired data.
  - Train two different generator nets to go from style 1 to style 2, and vice versa.
  - Make sure the generated samples of style 2 are indistinguishable from real images by a discriminator net.
  - Make sure the generators are cycle-consistent: mapping from style 1 to style 2 and back again should give you almost the original image.

# CycleGAN



Input image (real horse image)


Generator 1 learns to map from horse images to zebra images while preserving the structure Generated sample

Generator 2 learns to map from zebra images to horse images while preserving the structure Reconstruction

Total loss = discriminator loss + reconstruction loss



#### Style transfer between aerial photos and maps:





Style transfer between road scenes and semantic segmentations (labels of every pixel in an image by object category):

